

National Examinations Test Specifications

English Language - Grade 9

Date Issued: October 2023

Table of Contents

1 Construct	
 1.1 Test Purpose	
2 Test Construction	5
2.1 Description of Papers	5
3 Paper 1: Writing	5
3.1 Paper Overview3.2 Writing Competencies3.3 Writing Test Specifications3.4 Mark Schemes	5 6
4 Paper 2 Listening and Reading	11
4.1 Paper Overview4.2 Listening Competencies4.3 Listening Test Specifications4.4 Reading Competencies4.5 Reading Test Specifications	11 12
5 Fxam Sample	14

All details in this document are correct at the time of publishing, but may be subject to change as a result of ongoing efforts to ensure the quality of the examination product.

Please ensure you refer only to the most current version.

1 Construct

1.1 Test Purpose

The main purpose of the National Examinations is to measure students' performance in Grade 9 based on the National Curriculum as defined by the Ministry of Education in the Kingdom of Bahrain.

Additional purposes of the National Examinations are to provide:

- a beacon of good assessment practice;
- robust information for the monitoring of standards over time.

1.2 Test Level

The Grade 9 examination level is designed to be aligned with Grade 9 curriculum expectations and comparable to the level described in the Common European Framework as Threshold, Level B1.

Drawing on what is expected at Grade 9, a language user at this level can:

Listening

- understand and respond to unrehearsed questions about themselves, their daily needs and areas of interest
- identify the topic and main points of a discussion when it is articulated in standard speech
- understand and extract the general idea and specific information from recorded passages dealing with less familiar topics
- understand a limited range of accents.

Reading

- read for both gist and specific information
- understand both stated and implied meaning and lines of argument in texts related to personal interest.

Writing

- write a variety of text types such as informal and formal letters and emails, stories, reports and essay
- show an awareness of audience, style and register.

1.3 Balance of Marks

The skills papers are equally weighted to produce a final total for each candidate.

The allocation of marks in the parts of the skills papers is shown in the table below:

	Part					Total
Skill	1	2	3	4	5	Total
Writing	40%	60%				44.44%
Listening	50%	50%				22.22%
Reading			33.33%	33.33%	33.33%	33.33%

1.4 Relationship with the National Curriculum

These examinations reflect the requirements of the Curriculum in terms of what learning a foreign language involves as well as the expected outcomes as identified in the Curriculum.

The learning outcomes to be assessed are described in the Curriculum. Language learning is seen as cumulative and these examinations are based on aspects of language which are included in Grade 9.

The use of language, topics and lexical fields targeted in the Grade 9 assessment materials are designed to be appropriate to the description in the Curriculum.

The purpose of these examinations is to focus on communication and outcomes, and on what learners can do with the language rather than on what they know about the language. Therefore, grammar is not tested directly but indirectly through the writing tasks as well as through the processing that the students need to do in order to successfully complete the reading and listening tasks.

1.5 Relationship with Teaching and Textbooks

The subject matter of the teaching materials, and hence of the assessment materials, is designed to be in accordance with the philosophy and general aims of education in the Kingdom of Bahrain. The choice of textbook for the level is made by the Curriculum Directorate.

2 Test Construction

2.1 Description of Papers

There will be 2 question papers both assessing the major skills: writing, listening and reading.

3 Paper 1: Writing

3.1 Paper Overview

Duration:	60 minutes
Marks:	20 marks
Format:	Students read and answer on the question paper.

3.2 Writing Competencies

Students have to complete two questions, worth a total of 20 marks. The marks are awarded for content and language according to a banded criterion-based mark scheme.

The language objectives have been grouped under competencies headings, but it is recognised that these are interrelated.

Writing:

W1: Write a transactional email in response to given input on a topic of personal relevance.

W2: Write a short piece of continuous prose based on given input, demonstrating appropriate context and organisation.

W3: Show awareness of audience, style and register.

3.3 Writing Test Specifications

Question	Competency	Competency objective	Marks	Description
1	Write a transactional email.	W1, W3	8	Students will be required to write a transactional email in 80-100 words. The task will comprise 3 functions, for example, describe/explain/justify etc.
2	Write a short piece of continuous prose.	W2, W3	12	Students will be required to write 100-120 words of continuous prose, in response to given input. Each year, the task will require students to write one of the following: a story, a report or an essay. Students will not be given a set of tasks to choose from.

3.4 Mark Schemes

There is no penalty for over-length responses, but digression (or failure to address the content points) is penalised according to the mark scheme.

Marks for language are awarded according to the descriptors in the mark scheme.

In addition to assessing lexical and structural knowledge as a key competency in the writing tasks, the need for grammatical accuracy/range (including lexical range) will be built into the marking criteria. Students need to demonstrate awareness of audience, style and register.

3.4.1 Question 1

The mark scheme is divided into bands; there are 2 marks available within each band. Markers should first decide which band the piece of writing fits into best, and then refine and adjust the mark further by deciding whether the performance merits the top mark within the band. It is essential that students communicate the required information presented in the task appropriately and effectively. Therefore, addressing content points is an important element as well as the successful communication of the message.

Marks	Content	Communication
7 - 8	 3 points addressed with expansion. Target reader would be fully informed. 	Message is communicated effectively at Grade 12 level (B2) with few or no errors of spelling, punctuation, vocabulary or grammar.
5 - 6	 3 points addressed. Target reader would be simply informed.	Message is generally communicated effectively at Grade 12 level (B2) but with some errors of spelling, punctuation, vocabulary or grammar which may hinder communication.
3 - 4	 2 - 3 points addressed. Target reader would be partially informed. 	Message is partially communicated but errors of spelling, punctuation, vocabulary or grammar hinder communication.
1 - 2	 1 - 2 points addressed OR little relevant content. Target reader would be inadequately informed. 	Message is inadequate, and many errors of spelling, punctuation, vocabulary or grammar hinder communication.
0	No relevant content.Target reader is uninformed.	Message is incomprehensible and possibly illegible.

3.4.2 Question 2: The Story

Markers should begin by looking at the Task Achievement criterion first and decide on a mark for this before considering the other three criteria. A mark should be given for each of the four criteria, which are then added up to get the complete mark for each candidate. Students may have a very flat profile, scoring 2 marks for each of the criteria for example, or may have a more uneven profile, scoring higher marks for some criteria and lower marks for others.

Band	0	1	2	3	
Task Achievement	illegible/irrelevant	 Fails to gain reader's interest. Fails to address storyline prompted by initial sentence. 	 Reader's interest sustained despite occasional strain. Attempts to address the prompted storyline but does not wholly succeed. 	 Reader's interest sustained throughout. Fully addresses the prompted storyline. 	
Lexical Range	orehensible and/or illeç	 Very limited evidence of vocabulary at Grade 9 level. Vocabulary is used inappropriately. Little attention paid to spelling. 	 Satisfactory evidence of vocabulary at Grade 9 level. Vocabulary is appropriate for the task with occasional errors. There are some spelling errors. 	 Wide range of vocabulary appropriate at Grade 9 level. Vocabulary is fully appropriate to the task. Spelling is mostly accurate throughout. 	
Grammatical Range	mple at Grade 9 level/completely incomprehensible and/or illegible/irrelevant) level/completely incom	 Repetitive, simplistic structures marred by basic, frequent errors. Lack of control impedes communication. 	 Satisfactory range of structures at Grade 9 level is present with some noticeable errors. The story is communicated despite errors. 	 Wide range of structures at Grade 9 level with few or no errors. The story is communicated successfully through effective use of structures.
Organisation and Coherence	Insufficient sample at Grade 9	 Writing is lacking in organisation. Little attention paid to punctuation. Incoherent in places. Requires effort from the reader. 	 Writing is generally well organised and coherent. There are some spelling and punctuation errors. Basic linking devices used. Requires some effort from the reader. 	 Writing is effectively organised and coherent. Spelling and punctuation are mostly accurate throughout. Linking devices used to effect for Grade 9 level. Requires no effort from the reader. 	

3.4.3 Question 2: The Report

Markers should begin by looking at the Task Achievement criterion first and decide on a mark for this before considering the other three criteria. A mark should be given for each of the four criteria, which are then added up to get the complete mark for each candidate. Students may have a very flat profile, scoring 2 marks for each of the criteria for example, or may have a more uneven profile, scoring higher marks for some criteria and lower marks for others.

Band	0	1	2	3
Task Achievement	irrelevant	 Fails to address the requirements of the task clearly and concisely. Fails to present a clear discussion and the conclusions reached are unsatisfactory. 	 Attempts to address the requirements of the task but confused in some places and does not fully succeed. Discussion may be confused in places and/or the conclusion is unclear. 	 All requirements of the task are addressed and presented clearly and concisely. Discussion is clear and concise and there is a comprehensible conclusion reached.
Lexical Range		incomprehensible and	 Very limited evidence of vocabulary at Grade 9 level. Vocabulary is used inappropriately. Little attention paid to spelling. 	 Satisfactory evidence of vocabulary at Grade 9 level. Vocabulary is appropriate for the task with occasional errors. There are some spelling errors.
Grammatical Range	Grade 9 level/completel	 Repetitive, simplistic structures marred by basic, frequent errors. Lack of control impedes communication. 	 Satisfactory range of structures at Grade 9 level is present with some noticeable errors. The argument is comprehensible despite errors 	 Wide range of structures at Grade 9 level with few or no errors. The argument is communicated successfully through effective use of structures.
Organisation and Coherence	ample at	 Writing is lacking in organisation. Little attention paid to punctuation. Incoherent in places. Requires effort from the reader. 	 Writing is generally well organised and coherent. There are some punctuation errors. Basic linking devices used. Requires some effort from the reader. 	 Writing is effectively organised and coherent. Punctuation is mostly accurate throughout. Linking devices used to effect for Grade 9 level. Requires no effort from the reader.

3.4.4 Question 2: The Essay

Markers should begin by looking at the Task Achievement criterion first and decide on a mark for this before considering the other three criteria. A mark should be given for each of the four criteria, which are then added up to get the complete mark for each candidate. Students may have a very flat profile, scoring 2 marks for each of the criteria for example, or may have a more uneven profile, scoring higher marks for some criteria and lower marks for others.

Band	0	1	2	3	
Task Achievement	Insufficient sample at Grade 9 level/completely incomprehensible and/or illegible/irrelevant	 Fails to address the requirements of the task clearly and concisely. Fails to present a clear discussion and the conclusions reached are unsatisfactory. 	 Attempts to address the requirements of the task but confused in some places and does not fully succeed. Discussion may be confused in places and/or the conclusion is unlcear. 	 All requirements of the task are addressed and presented clearly and concisely. Discussion is clear and concise and there is a comprehensible conclusion reached. 	
Lexical Range		/ incomprehensible and	 Very limited evidence of vocabulary at Grade 9 level. Vocabulary is used inappropriately. Little attention paid to spelling. 	 Satisfactory evidence of vocabulary at Grade 9 level. Vocabulary is appropriate for the task with occasional errors. There are some spelling errors. 	 Wide range of vocabulary appropriate at Grade 9 level. Vocabulary is fully appropriate to the task. Spelling is mostly accurate throughout.
Grammatical Range		t Grade 9 level/complete	 Repetitive, simplistic structures marred by basic, frequent errors. Lack of control impedes communication. 	 Satisfactory range of structures at Grade 9 level is present with some noticeable errors. The report is comprehensible despite errors 	 Wide range of structures at Grade 9 level with few or no errors. The report is communicated successfully through effective use of structures.
Organisation and Coherence		 Writing is lacking in organisation. Little attention paid to punctuation. Incoherent in places. Requires effort from the reader. 	 Writing is generally well organised and coherent. There are some punctuation errors. Basic linking devices used. Requires some effort from the reader. 	 Writing is effectively organised and coherent. Punctuation is mostly accurate throughout. Linking devices used to effect for Grade 9 level. Requires no effort from the reader. 	

4 Paper 2 Listening and Reading

4.1 Paper Overview

Duration:	75 minutes
Marks:	25 marks
Listening Format:	Students listen to a series of recordings while answering them on the question paper and then transfer their answers onto a separate answer sheet.
Reading Format:	Students read and answer on a separate answer sheet.

4.2 Listening Competencies

The listening consists of two parts worth a total of 10 marks, each part focusing on a different text. Each recording is heard twice. Each part begins with an example for the students and is then followed by the questions.

The language objectives have been grouped under competencies headings, but it is recognised that these are interrelated.

- L1: Identifying detail, attitude, purpose or opinion in a series of short monologues or conversations on typical daily situations in informal contexts.
- L2: Demonstrating general comprehension of detailed information in lectures, talks and other forms of presentations on familiar topics.
- L3: Identifying and selecting relevant detail from a set of options.

4.3 Listening Test Specifications

Part	Competency	Competency objective	Marks	Description
1	Identifying detail, attitude, purpose and opinion.	L1, L3	5	Short dialogues between two different speakers (male and female) of typical daily situations in informal contexts tested mainly by visual material. 5 x 3-option MCQs which may include words, numbers or visuals; 5 items plus an example. Each dialogue is (70-90 words)
2	Demonstrating general comprehension of detailed information.	L2, L3	5	A monologue testing factual information. (400 – 450 words) 5 x 3-option MCQs. Initial example included.

4.4 Reading Competencies

This paper consists of three parts worth a total of 15 marks, each part focusing on a text. Each part begins with an example for the students and is then followed by the questions.

The language objectives have been grouped under competencies headings, but it is recognised that these are interrelated.

- R1: Identify and understand the main ideas and details of texts in a variety of text types such as articles, reviews and brochures.
- R2: Employ the skills of skimming, scanning and reading for detail and information appropriately to facilitate understanding of a text at word, sentence and whole text level.
- R3: Understand implied meaning, personal opinions, attitudes and ideas (e.g. advice, recommendations) in longer texts.
- R4: Recognise the appropriate grammatical and lexical item for a given context.

4.5 Reading Test Specifications

Part	Competency	Competency objective	Marks	Description
3	Using appropriate lexis and grammar in context.	R1, R2, G1	5	5 item 4-option MCQ lexical cloze tasks including an initial example. Students must choose one word or phrase from a set of four to fill each gap. Text of (120 – 130 words)
4	Employing the skills of skimming and scanning.	R1, R2	5	Multiple matching exercise with 5 items (including an initial example) in the form of descriptions of people to match to seven short texts. For each of the descriptions of people, (25-35) words. For each of the texts, (40-50) words.
5	Identifying main ideas, attitude, opinion and implied meaning.	R1, R2, R3	5	Text followed by 5 x 4-option MCQ questions, including an initial example. Text of (290-320) words.

MCQ = multiple-choice question

5 Exam Sample

5.1 Paper 1

Question 1

You recently visited a historical place. Write an email **(80 – 100 words)** to your English-speaking friend.

In your email:

- say what the historical place is
- describe the historical place
- explain what you liked most about it.

Do Not write any addresses.		
		_
		_
		_
		_
		_
		_
Yours,		_
A. Mohammed		
	[8 marks]	

For **Question 2 (The Story)** Examiner's Use Write a story (100-120 words) beginning with the sentence below: Last winter, my school organised a camping trip to Sakhir.

[12 marks]

Question 2 (The Report) Write a report (100 -120 words) for your teacher about a book you have read recently, saying where you got it from, what it is about, and why you liked it.

[12 marks]

Examiner's Use

Question 2 (The Essay)	Exa	For aminer's Use
Write an essay (100 – 120 words) for your teacher discussing the advantages and disadvantages of fast food and give your own opinion.		
	Т.	A:
	L	R:
	Gi	R:
	0	C:
[12 marks]		

5.2 Paper 2

Listening

Part 1

Questions 1 - 5

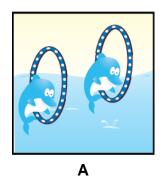
You will hear five short recordings.

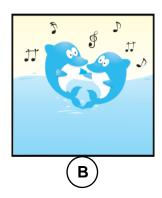
For each recording there is a question and three pictures A, B and C.

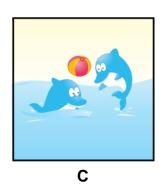
Choose the correct letter.

Example

0 Which activity will the dolphins do in the show?








1 Where is the family going to spend their break?










2 What does Jane's mum want her to do?

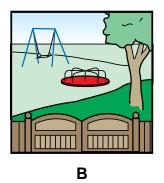






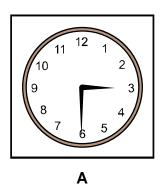
3 Where is Sam going?

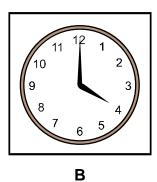


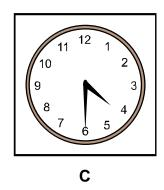




4 What time is David's appointment?







5 What was Rachel doing?







[5 marks]

Part 2

Questions 6 - 10

You will hear a speaker talking to a group of parents and teachers in a school. Choose the correct letter **A**, **B** or **C**.

Example

C

0		What is the speaker's job?	
	Α	a doctor	
(В) a chef	

- What is the main reason why we get less exercise now?A mobile phones
 - **B** modern TVs

a journalist

C fast food

7 According to the speaker, who controls what people eat?

- **A** farms
- **B** supermarkets
- C restaurants

8 The speaker advises reading food labels to

- A save money.
- **B** get the healthiest food.
- **C** check the amount of sugar.

9		The speaker recommends cooking at home because	
	Α	it's cheaper.	
	В	it's healthier.	
	С	it's tastier.	
10		What gives students more energy during the school day?	
	Α	taking rest	
	В	having a snack	
	С	playing games	
			[5 marks]

9

Remember to copy your answers onto the answer sheet.

Reading

Part 3

Questions 11 – 15

Read the text about horse riding.

Circle the correct answer A, B, C or D.

Horse ridi	ng is	a hobby enjoyed	d	(0) peop	le of	all ages. While m	nany	begin horse
riding when young, some people are(11) horse riding late in life.								
The horse	e has	been with man t	hrou	gh history and ha	as se	rved different pur	pos	es.
Horses ha	ave b	een used as	(12	of transpo	rt as	well as in farmin	g an	nd in battles.
Today ho	rses	are mostly used		(13) pleas	sure	and in competitio	ns. A	Although you
can't reall	y und	derstand what it is	s to r	ide a horse befo	re try	ving it, however, y	ou o	can prepare
for your fi	rst le	sson by reading	abou	t horse riding and	d lea	irning as(14	!)	_ as possible
about this	spo	rt before you ride	you	r first horse. Hors	se ric	ding is completely	a n	ew experience
exactly the(15) as riding a bicycle for the first time.								
Example								
0	A	by	В	in	С	at	D	with
11	Α	doing	В	starting	С	getting	D	finding
12	A	ways	В	systems	С	means	D	techniques
13	Α	of	В	to	С	off	D	for
14	Α	much	В	many	С	most	D	more
15	Α	like	В	similar	С	same	D	alike

[5 marks]

Part 4

Questions 16 - 20

The students below need to do online research for a school project about British Columbia.

Read about the students and their interests (16 - 20).

On the opposite page there is information on different websites (A - G).

Decide which website would be the most suitable for each student's research.

For Questions (16 - 20), write the correct letter (A - G) in each box.

There are two extra letters that you do not need to use.

Example

0



Fatima is designing a brochure for her science project. She is particularly interested in finding pictures for various animals and birds living in the mountains.

Н

16



Hamad's history project is about how life used to be like hundreds of years ago for the people who lived by the seaside. He also needs to find information about the ancient ways of fishing.

17



Sara wants to write about one of the most important cities and its several famous sites which can be quickly reached. She's interested in art and wants to include pictures and maps in her project.



18



Mousa is writing about bridges for his social studies. Not just bridges in towns and cities but mainly about those built in the forests and mountains which allow people to walk above ground level.



19



Noor's project is on nature and wildlife. She wants to do some research into the kind of sea life that lives in the ocean around the shores of the islands.



20



Saif is fond of reading about vehicles. He is looking for photos and some details about the means of transport that tourists can use for sightseeing around the main city and for the sea tours.

Websites

- A If you're visiting the biggest city, our website has everything you need about where to stay and what to do. We book hotels, cruises on small boats or ships and even organise your shopping trips. Private cars or taxis are available with drivers who'll take you wherever you want.
- **B** Did you know that whales are wild animals? British Columbia has some of the world's most exciting creatures like bears and rare parrots too, but it's the whales that are the most attractive. Watch clips of sea lions, and listen to the sounds of the killer whales!
- C Learn about the water plane that flies in the air and lands on water. Visitors use it to explore the islands. Another great way to travel around is to use the Sky Train which stops by the bridge or take the Sky Bus. Click on the photos for more details.
- Vancouver is a fantastic city, but best of all is the fact that there is a variety of places to see. Download the details of where to visit including pictures and drawings for the directions of how to get there in only a couple of minutes from the city center.
- E Our museum was the first of its kind to display the art and culture of British Columbia. Each gallery has its own exhibition of things such as drums, paintings and wooden objects from the past when the people of the west coast used to catch and sell sea creatures.
- F Check our website for pictures of great buildings in and around Vancouver, one of the famous cities. We also have details of bridges high up on the mountain which provide links between trees. These wooden links are like paths so you can actually enjoy discovering the birds and the wildlife!
- G This new website has an amazing art gallery of work produced by local people. Some of the pictures present historical interest, but the most of them were taken during the past 30 years. The main topics are British Columbian nature with its wonderful geographical structures like the sea and mountains.
- H Visit our website to see British Columbian forests. The highest point is the most famous area where you can watch birds and other animals from hidden points and tree bridges. Download our photos for the brown bears which live in the forests on the mountain.

[5 marks]

Part 5

Questions 21 - 25

Read the text about the common pigeons.

For each question, circle the correct answer A, B, C or D.



The Common Pigeons

Pigeons live in most areas of the world and are known as 'common' pigeons as they have the ability to adapt to various conditions and places. In the UK, common pigeons are the most popular birds, and are frequently found in gardens.

Before, people kept pigeons for their animals to eat. People also taught them to fly long distances so they could carry messages. Some people even kept them in cages because they can be beautiful in homes. Nowadays, however, pigeons are trained to compete against each other to fly back to their home from faraway places.

Pigeons' main type of food is seeds with small amounts of insects. While they may pick up pieces of meat from wasted meals during their search for food, this is not a natural part of their diet. Amazingly, baby pigeons feed on pigeon's milk.

Pigeons can cause a lot of problems in cities. Groups of pigeons can make places dirty and messy, leading to diseases. Pigeons' waste and nests can harm monuments. Near airports, they can be dangerous for planes. Additionally, they demand food from people during picnics.

In some cities, it is no longer allowed to feed pigeons in public places. In other cities, people have put wire fences around buildings so that there is no place for the birds to rest or use devices that make loud sounds that pigeons don't like. Recently, people have introduced larger birds to attack the pigeons and encourage them to leave. This has been the most successful in reducing the number of pigeons in the city.

Pigeons are highly intelligent birds. Pigeons are good at finding their way home by looking at things they see to guide them to their nests. They are trained to touch buttons to show their choices and get food as a reward. Pigeons can also make decisions by looking at things and remembering patterns. It is important to remember that pigeons think differently from humans.

21	Wh	nich of the following was NOT a use of pigeons in the past?
	Α	People used them to communicate with others far away.
	В	People used them to make their houses look nice.
	С	People used them to race in competitions.
	D	People used them to feed their animals.
22	Pig	geons mainly feed on
	A	insects.
	В	milk.
	С	seeds.
	D	meat.
23	Pig	geons can cause health problems by
	Α	annoying the public.
	В	damaging the buildings.
	С	making flying unsafe.
	D	leaving places unclean.

0

 \bigcirc

С

D

Why is this bird called a 'common pigeon'?

It can be found in most parts of the world.

It can adjust to various environments.

It is the most famous bird in the UK.

It is seen very often in gardens.

- What is the best action to decrease the number of pigeons?
 A Put wire fences around buildings.
 B Introduce larger birds to attack them.
 C Stop people from feeding them.
 - **D** Use loud sounds.
- 25 Pigeons can successfully decide by
 - A looking and remembering patterns.
 - **B** thinking differently than people.
 - **C** finding their way back home.
 - **D** making the right choices.

[5 marks]

Remember to copy your answers onto the answer sheet.

Listening Script

Education & Training Quality Authority Kingdom of Bahrain National Examinations

[Grade 9

English Language Listening Test.

You have two papers, the question paper and the answer sheet.

Do not open the question paper until you are told to do so.

Now you will hear the instructions for the listening test.

There are two parts to the test.

You will hear each part twice.

At the beginning of each recording you will hear this sound (beep).

For each part of the test there will be time for you to look through the questions and time for you to check your answers.

Remember while you are listening, write your answers on the question paper.

When you have completed all parts of the listening test, you will have 5 minutes to copy your answers onto the separate answer sheet.

You must not speak during the test.

Open your question paper now.

The test is about to begin.]

Grade 9 Listening Test

(5 second pause)

TM

Part 1

Questions 1 - 5

You will hear five short recordings.

For each recording there is a question and three pictures A, B, and C.

Choose the correct letter.

Pause 2"

Before we start here is an example.

0 Which activity will the dolphins do in the show?

Pause 5"

F: Hello, can you tell me what kinds of things the dolphins do in the show? Do they just swim around?

M: Well, actually you will see them dancing with each other. Last year we trained them to play with a ball – like a football game but people who were standing too close used to get wet.

F: Right, will the dolphins jump through hoops?

M: No madam, I'm afraid they won't.

Pause 2"

The dolphins will dance in the show, so there is a circle around the letter B.

Pause 2"

You now have one minute to look at Questions 1 – 5.

Pause 60"

Now we are ready to start. Listen carefully.

Pause 2"

Question 1

Where is the family going to spend their break?

Pause 5"

(beep)

*

F: David, why don't we stay in my sister's countryside cottage? It is free.

M: It always rains there, it's horrible.

F: How about going to the city, you meet your friends there while I shop.

M: Mm, it's noisy there. The children will love a break by the river.

F: Yes, but we did that last year. I think they'll definitely prefer playing on the beach.

M: Lovely, let's go there then.

**

Pause 5"

Now listen again.

Repeat from * to * *

Pause 10"

Question 2

What does Jane's mum want her to do?

Pause 5"

(beep)

*

F1: Can I ask you to do something for me Jane?

F2: Sure Mum. How can I help you? The laundry or the dishes? I know you won't ask me to vacuum the carpet again! You know I did that yesterday.

F1: You're such a sweet girl. What would I do without you! Actually I need you to iron some clothes and put them back in the wardrobe please.

F2: No problem, mum.

**

Pause 5"

Now listen again.

Repeat from * to * *

Pause 10"

Question 3

Where is Sam going?

Pause 5"

(beep)

*

F: Morning Sam. Did you sleep well?

M: Morning Mum. Yes I did.

F: Good. This evening we're going to your uncle's house, it's your cousin Jack's birthday. And of course we have to go to the shop now to buy him a present.

M: Sorry Mum, I can't go with you. I have to study for the Maths test. And later on, I'll go with John to play football in the park, the one near the cinema.

**

Pause 5"
Now listen again.
Repeat from * to * *
Pause 10"

Question 4

What time is David's appointment?

Pause 5"

(beep)

*

F: By the way David; your appointment with the dentist is tomorrow.

M: Tomorrow!!! I've forgotten all about it. Thanks for reminding me. It's at 3 isn't it?

F: No, that was last month's appointment. Tomorrow's appointment is at 4:30. Remember to be home early so that you can drive Sally to her friends at 4.

M: OK. I'll be home by 3:30 but she should be ready by then.

F: Don't worry she will.

**

Pause 5"

Now listen again.

Repeat from * to * *

Pause 10"

Question 5

What was Rachel doing?

Pause 5"

(beep)

*

M: How did you find the book? Are you still reading it?

F: Oh sorry Dad, I haven't had time to read it. I was so busy searching for information from the internet for my geography project.

M: It's ok, you can keep it for another week.

F: Make it a month please, this is my busiest time of the year, I don't even have time to watch my favourite TV programme or go to the gym.

**

Pause 5"
Now listen again.
Repeat from * to * *
Pause 30"

Now turn to Part 2.

TM

Part 2

Questions 6 - 10

You will hear a speaker talking to a group of parents and teachers in a school. Choose the correct letter A, B or C.

Pause 2"

Before we start, here is an example.

Pause 2"

Hello everyone, my name's John Brown. I'm from London and for the last ten years I've been working hard to save lives. That means you probably think that I'm a doctor. It's true that a journalist once called me a lifesaver. The fact is I use my knowledge as a chef to help families and schools.

Pause 2"

The speaker is a chef, so there is a circle around the letter 'B'.

Pause 2"

You now have one minute to look at Questions 6 - 10.

Pause 60"

Now we are ready to start. Listen carefully.

Pause 2"

(beep)

*

Hello everyone, my name's John Brown. I'm from London and for the last ten years I've been working hard to save lives. That means you probably think that I'm a doctor. It's true that a journalist once called me a lifesaver. The fact is I use my knowledge as a chef to help families and schools.

Many things have changed since our grandfathers' generation. One of those things is people exercise less. It is generally known that fast food is available everywhere. It's delicious and there's no cooking and no washing the dishes. Also, we can all get most of our adventures and games from the screens of our modern TVs. But one must admit that we all live on our mobile phones, talking to anybody, anytime, anywhere without having to move.

Now, as you know, I'm here to save lives. Let's start with the fast food business which, through the big restaurants gives the world its popular diets. The vegetables that used to be found in people's back gardens are now grown in huge farms and prepared in factories. You can now find everything you need to eat packed in cans and kept on supermarket shelves for years.

This is something you need to teach yourself and your kids. Food companies spend a lot of time and money advertising their goods. Why should you read the food labels before you buy? Of course, if you don't want to pay too much money, you need to know the price. To keep your teeth healthy, you might also want to see how much sugar is in the product. However, if you really want to buy food that's good for you, you should read all the ingredients and not only the extra ones.

Cooking for yourself is a great way to avoid all that. In my opinion, there is no more delicious meal than one freshly cooked at home using the best ingredients and the right amount of salt. The jobs in the kitchen can be shared among family members. Depending on what you cook, or where you buy it from, it is usually less expensive than eating out. And all this helps you look healthier and feel more active too.

So, all of you, as school staff, have a very important job to do for your students' health. They have a long day. Providing a variety of activities is so important to use up their energy. Their break time is when you can help them the most by letting them rest. This gives them the chance to get back their strength and pay attention. Remember also, students love games – they can help keep their minds active and they don't get tired. Make sure too, that they have a healthy, sweet snack – like an apple, not candy of course.

* *

Pause 10"

Now listen again.

Repeat from * to * *

Pause 30"

Narrator

[We have now come to the end of the test.

You now have 5 minutes to look over your answers and copy them onto the separate answer sheet.

Be sure to follow the numbering of all the questions.

You will be reminded when there is one minute left.

(Pause for 4 minutes)

You now have one minute left.

(Pause for 1 minute)

That is the end of the Listening Test.]

Mark Scheme

Question Number	Answer	Mark	Total Marks
Listening			
Part 1			
1	Α	1	
2	A	1	
3 4	В	1	
4	C	1	
5	С	1	5
Part 2			
6	Α	1	
7	С	1	
9	В	1	
9	С	1	
10	A	1	5
Part 3			
11	В	1	
12	С	1	
13	D	1	
14	A	1	
15	С	1	5
Part 4			
16	Е	1	
17	D	1	
18	F	1	
19	В	1	
20	C	1	5
Part 5			
21	С	1	
22	С	1	
23	D	1	
24	В	1	
25	A	1	5