

Improving Teaching Quality & Research by Focusing on HEC **University Ranking Parameters** (A Case of Pakistan)

Engr. Salim Ahmed Khan (Sitara-e-Imtiaz), PE

Director, QA – Riphah International University, Islamabad, Pakistan

Mission Statement of HEC Pakistan

"To Facilitate Institutions of Higher Learning to Serve as an Engine of Socio-Economic Development of Pakistan"

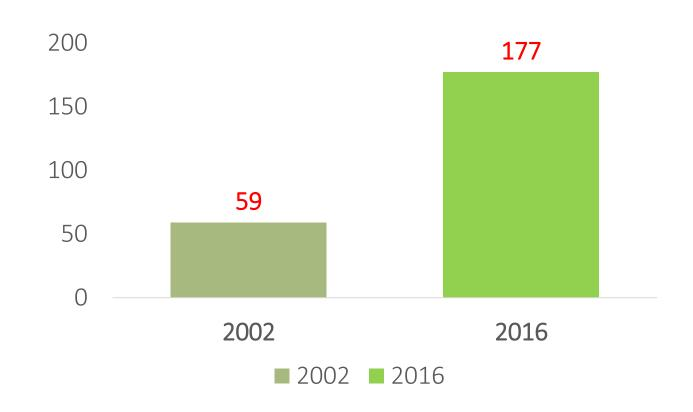
Functions of HEC

Provides Policy Guidelines
Provides Financial Grants
Institutional Performance Evaluation
Ranks HEIs

Rates QECs

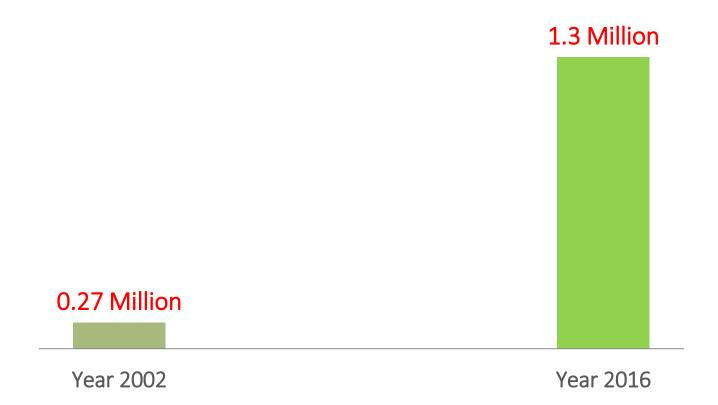
Impact of HEC

Increase in number of universities



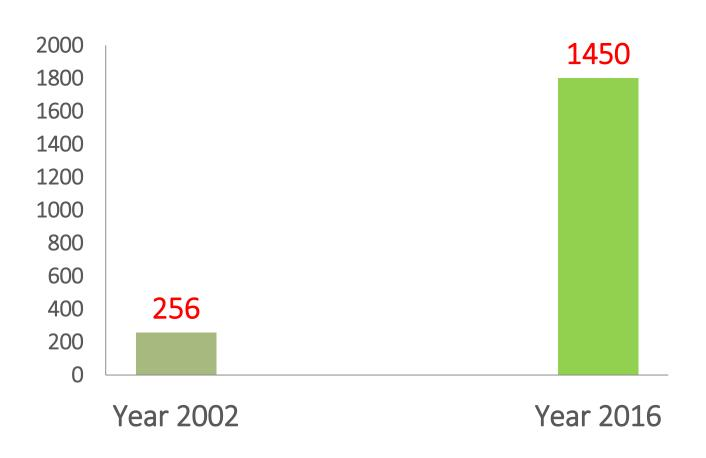


Students Enrolment



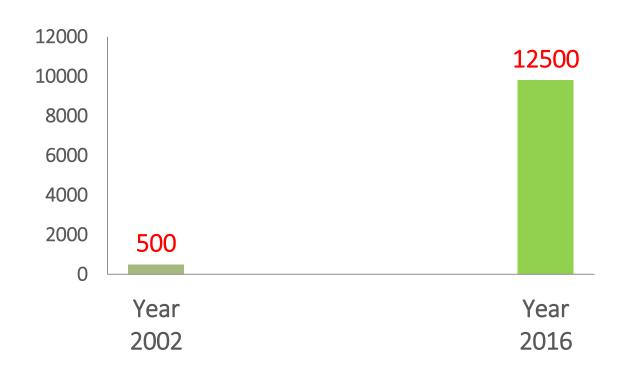
Impact of HEC

PhDs Production/Year



Impact of HEC

Research Publications/Year



HEC University Categorization Criteria

University Categorization Criteria

Categories of Universities

- 1. General (**73**)
- 2. Engineering & Technologies (21)
- 3. Business Education (15)
- 4. Agriculture & Veterinary (5)
- 5. Medical (13)
- 6. Arts & Designing (2)

Note: Not considered

<5 Years of age, Distance Learning

University Ranking

University Ranking Parameters

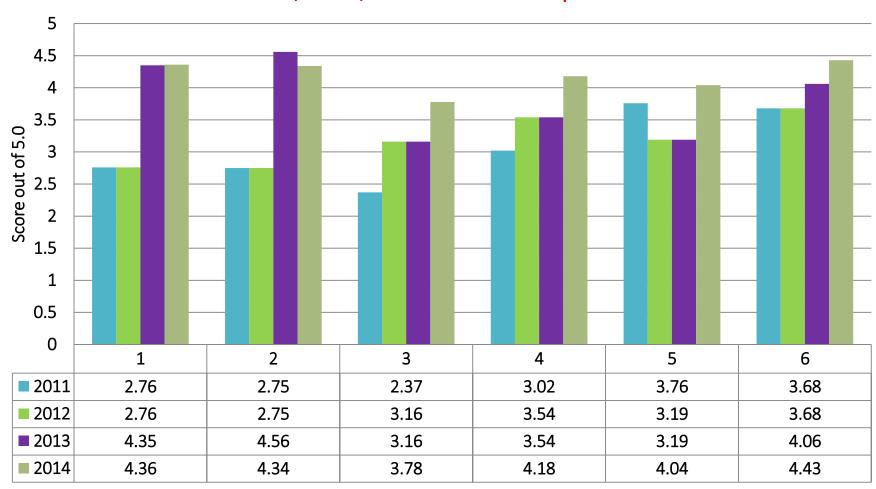
S. No	Categories	Score
1	Quality Assurance	15
2	Teaching Quality	28
3	Research	39
4	Finance & Facilities	8
5	Social Integration	10
Total		100

Quality Assurance Score Card

S. No	Parameters	Component	Weightage
1	Adoption/Implementation of HEC eligibility criteria for appointments of faculty members	QA	1
2	Adoption/Implementation of HEC criteria of M.Phil/MS/PhD Programs	QA	1
3	Adoption/Implementation of HEC plagiarism policy compliance	QA	2
4	Ratio of number of accredited programs to total number of HEI accreditable programs	QA	4
5	Ratio of number of HEC recognized programs (non-accreditable) to total number of HEI non-accreditable programs	QA	1
6	Rating of Quality Enhancement Cells (QECs) of the HEIs	QA	4
7	Student Feedback	QA	1
8	Ranking of HEIs in latest international rankings	QA	1
	Total		15

TEACHER'S SELF-IMPROVEMENT EVIDENCE

FMS 2011, 2012, 2013 & 2014 Comparison



Teaching Quality Score Card

S. No	Parameters	Component	Weightage
9	Ratio of Full time PhD faculty to full time total faculty	Teaching Quality	7
10	Full time teacher to student ratio	Teaching Quality	7
11	Ratio of full time faculty load to total faculty load	Teaching Quality	4
12	Number of national/International awards won by full time faculty members per total full time faculty	Teaching Quality	2
13	Ratio of Number of faculty members retained at university for more than 03 years to total fulltime faculty members	Teaching Quality	2
14	Ratio of their faculty having terminal degrees from other institutions over total full time faculty members	Teaching Quality	2
15	Selectivity: enrollment ratio (fresh intake) to total applicants	Teaching Quality	4
	Total		

S. No	Parameters	Component	Weightage
16	Ratio of HEC approved PhD supervisors to full time PhD faculty	Research	2
17	Ratio of active PhD students to total active enrolled students	Research	3
18	Total PhD output per fulltime faculty during the year.	Research	2
19	Ratio of R&D Expenditure / Annual Expenditure of HEI	Research	2
20	Amount of external research grants won/obtained by HEIs (grant>=0.25 million) per fulltime faculty	Research	3
21	Total number of papers published in impact factor journals (ISI web of sciences) and HEC recognized journals (W, X & Y category journals), Books and Book Chapters by the HEIs for the year per full time faculty	Research	4

S. No	Parameters	Component	Weightage
22	Citations (from CPCI conferences + ISI impact factor Journals). Books and Book Chapters per fulltime faculty (last 05 years publications)	Research	4
23	University H Index	Research	2
24	Number of registered Patents at national/international level per full time faculty for last 10 years	Research	1
25	Number of registered Varieties/ Technologies/ Breeds and Creative Work recognized at national / international level per full time faculty for last 10 years	Research	2
26	Number of Commercialization of registered Varieties/ Technologies/ Breeds and Creative Work at national /international level per full time faculty for last 10 years	Research	1

S. No	Parameters	Component	Weightage
27	Number of W category Journals Published by the HEIs (Science and Social Science Journals)	Research	2
28	Number of X category Journals Published by the HEIs (Science and Social Science Journals)	Research	1
29	Number of international conferences/symposia/workshop/seminar / creative work exhibitions organized (at least 3 International participants traveling from abroad specifically for the conference) by the HEI during the year. Minimum 08 contact hours.	Research	2
30	Number of National conferences / symposia/ workshop/ seminar / creative work exhibitions organized by the HEI (2 days or more). Minimum 08 contact hours.	Research	2
31	Number of total CPCI (WoS) indexed conference papers per full time faculty	Research	2

S. No	Parameters	Component	Weightage
32	Number of industrial / corporate / community / collaborative projects (incl art projects/creative work/product) completed by HEI students/faculty divided by total fulltime faculty.	Research	2
33	Number of start-ups in last calendar year	Research	2
34	Number of total start-ups survived for more than 01 year.	Research	2
35	Social Impact of HEI Research / Creative work at National level	Research	1
	Total		39

Finance & Facilities Score Card

S. No	Parameters	Component	Weightage
36	Non-Tuition Amount generated through own resource / Annual budget of HEI	Finance & Facilities	1
37	Amount spent on research/library as %age of the total budget	Finance & Facilities	2
38	Total Covered Area per total number of students	Finance & Facilities	1
39	Number of books in library per student excluding e- Library/ digital library books	Finance & Facilities	1
40	Number of Students receiving external scholarships and financial aid per total number of students	Finance & Facilities	1
41	Amount of total scholarships and financial aid in year awarded by HEC divided by selfgenerated resources.		2
	Total		8

Social Integration / Community Development Score Card

S. No	Parameters	Component	Weightage
42	Number of international /national collaboration/ exchange program (outbound/inbound student & faculty (at least 1 week for faculty & 2 weeks for students)) / fulltime faculty	Social Integration / Community Development	2
43	community service projects by the HEIs (at least	Social Integration / Community Development	2
44	No of Students taking social / community service work/activities (at least 05 hours per semester) per total number of students enrolled	-Do-	3
45	National / International Sports events divided by	Social Integration / Community Development	1
46	HEC sports ranking-men	Social Integration / Community Development	1
47	HEC sports ranking-women	-Do-	1
	Total		10

Conclusion

- 1. Quality Assurance
- 2. Teaching Quality
- 3. Research
- 4. Finance & facilities
- 5. Social Integration

